

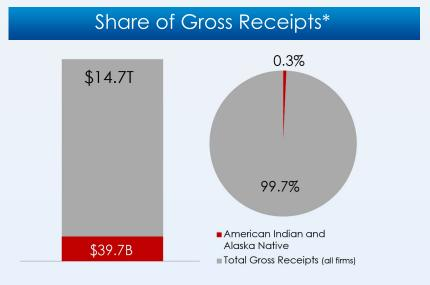
2020 American Indian and Alaska Native (AIAN) Employer Firms

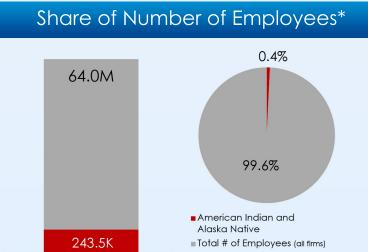
U.S. Economic Impact: Over \$39 billion in revenues and over 243,000 jobs in 2020

| 2020* (Classifiable Firms) | AIAN | Minority | Nonminority | Equally Minority/ Nonminority | Total |
|-------------------------------|----------|----------|-------------|----------------------------------|---------|
| Number of Employer Firms | 40.4K | 1.2M | 4.3M | 98.4K | 5.6M |
| Gross Receipts | \$39.7B | \$1.6T | \$13.0T | \$137.7B | \$14.7T |
| Average Receipts | \$982.0K | \$1.4M | \$3.0M | \$1.4M | \$2.6M+ |
| Number of Employees | 243.5K | 9.9M | 53.3M | 918.1K | 64.0M |
| Average # of Employees | 6.0 | 8.6 | 12.3 | 9.3 | 11.5 |

^{*}The sum, TOTAL, represents an estimate and not an exact count of the number of distinct categories. Ethnicity and race are treated as separate concepts in the federal statistical system. Based on self-identification, respondents select one ethnicity from a list of ethnicity categories and one or more race from a list of race categories. The self-identification groups are consistent with those mandated by the Office of Management and Budget.

Values have been rounded and may not add to 100%.





Quick Facts:

200

AIAN employer firms represented

0.7% of all employer firms.

30.9% of all AIAN employer firms were owned by women, while 64.8% of firms were owned by men.



AIAN employer firms generated

0.3%

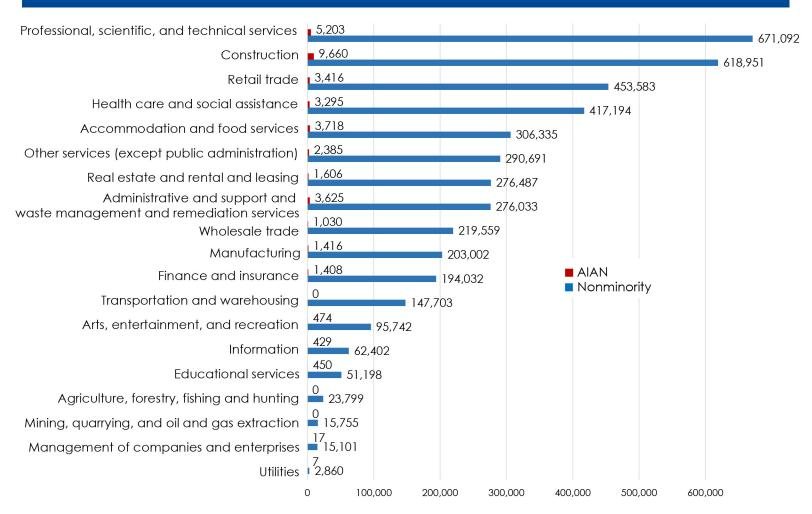
of the total gross receipts.

All data and definitions sourced from: AB2000CSA01 - Annual Business Survey (ABS): Statistics for Employer Firms by Industry, Sex, Ethnicity, Race, and Veteran Status for the U.S., States, and Metro Areas: 2020 (Page Last Revised - May 2, 2023)

Data are tabulated by the sex, ethnicity, race, and veteran status of the firm owners. Business ownership is defined as having 51 percent or more of the stock or equity in the business and is categorized by firms classifiable by sex, ethnicity, race, and veteran status. Unclassifiable firms are not included.

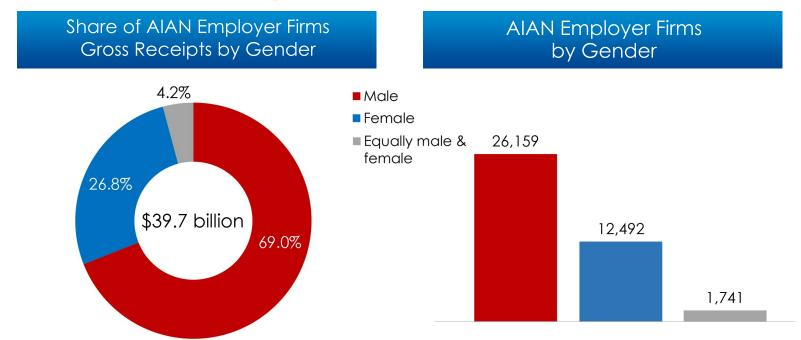
Minority Business Development Agency 1401 Constitution Avenue, NW Washington, DC 20230

AIAN Employer Firms by Industry Sectors in 2020



In 2020, AIAN Employer Firms generated revenues of





Like the 2020 Census, the ABS used the improved race and ethnicity question design and coding procedures. These improvements enabled a more accurate depiction of how people self-identify, yielding a more accurate portrait of how people report their Hispanic origin and race within the context of the race and ethnicity questions asked on the survey.

